

17:00 (AST)/12:00 (GMT)/08:00 (ET)

15 MARCH

Disclaimer



IMPORTANT: You must read the following before continuing. The following applies to this document, the oral presentation of the information in this document by Joint stock company "National atomic company "Kazatomprom" (the "**Company**") or any person on behalf of the Company, and any question-and-answer session that follows the oral presentation (collectively, the "**Information**"). In accessing the Information, you agree to be bound by the following terms and conditions.

The Information does not constitute or form part of, and should not be construed as an offer or the solicitation of an offer to subscribe for or purchase any securities in the Company or any other entity, nor shall it or any part of it nor the fact of its distribution form the basis of, or be relied on in connection with, any contract or investment decision in relation thereto, and no part of the Information shall form the basis of or be relied on in connection with any contract or commitment whatsoever, nor does it constitute a recommendation regarding any such securities. The Information is not directed to, or intended for distribution to or use by, any person or entity that is a citizen or resident of, or located in, any locality, state, country or other jurisdiction where such distribution or use would be contrary to law or regulation or which would require any registration or licensing within such jurisdiction.

The Information is preliminary and indicative in nature, and does not purport to contain all information necessary to evaluate the Company, its financial position and/or any investment decision. The Information is not intended to provide, and should not be relied upon for, accounting, legal or tax advice nor does it constitute a recommendation to purchase any securities in the Company or any other entity. Accordingly, by attending any presentation or meeting in which the Information is made available or by receiving this document through any other means, you represent that you are able to receive the Information without contravention of any legal or regulatory restrictions applicable to you and will not use the Information in relation to any investment decisions.

No reliance may be placed for any purposes whatsoever on the Information or on its completeness. The Information is subject to updating, revision, further verification and amendment. The Company is not under any obligation to update or keep current the Information. No representation or warranty, whether express or implied, is given by or on behalf of the Company or any of the entities accounted for in the Company's financial statements as joint ventures, joint operations, associates or financial investments (the "JVs and Associates"), any of their respective affiliates, agents or advisers or any of the foregoing persons' affiliates, directors, officers or employees or any other person as to the fairness, accuracy, completeness or verification of the Information or the opinions contained therein, and no liability is accepted for any such information or opinions by any party. While the Information is believed to be accurate, the Company, its shareholders, and its advisors as well as the directors and officers of such parties disclaim any and all responsibility and liability whatsoever, whether arising in tort, contract or otherwise, for the contents of, errors in or omissions from, the Information for any loss, cost or damage suffered or incurred howsoever arising, directly or indirectly, from any use of the Information or otherwise in connection with the Information. No representations or warranties are made as to the accuracy or completeness of any statements, estimates and projections with regard to the future performance of the Company or any of the JVs and Associates. Nothing in the Information is intended to be, nor may be construed as, a profit forecast. Interested parties should conduct their own investigation and analysis of the Company and of the data contained in the Information.

Certain Information, including but not limited to market data, has been obtained or derived from published or non-published sources prepared by other parties, which in certain cases have not been updated to the date hereof. While such information is believed to be reliable for the purposes of the Information, no responsibility is assumed for the accuracy or completeness of such information, and such information has not been independently verified by the Company. Market data used in the Information not attributed to a specific source are estimates of the Company which have not been independently verified. Except where otherwise indicated herein, the Information is based on matters as they exist as of the date hereof and not as of any future date, and will not be updated or otherwise revised to reflect information that subsequently becomes available, or circumstances existing or changes occurring after the date hereof. The Information, including but not limited to forward-looking statements, applies only as of the date hereof and is not intended to give any assurances as to future results. The Company expressly disclaims any obligation or undertaking to disseminate any updates or revisions to the Information, including any financial data or forward-looking statements, and will not publicly release any revisions it may make to the Information that may result from any change in the Company's expectations, any change in events, conditions or circumstances on which these forward-looking statements are based, or other events or circumstances arising after the date hereof.

All statements other than statements of historical fact included in the Information are forward-looking statements. Forward-looking statements give the Company's current expectations and projections relating to its financial condition, results of operations, plans, objectives, future performance and business. These statements may include, without limitation, any statements preceded by, followed by or including words such as "target," "believe," "expect," "aim," "intend," "may," "anticipate," "estimate," "plan," "project," "will," "can have," "likely," "should," "would," "could" and other words and terms of similar meaning or the negative thereof. Such forward-looking statements involve known and unknown risks, uncertainties and other important factors beyond the Company's control that could cause the Company's actual results, performance or achievements to be materially different from the expected results, performance or achievements expressed or implied by such forward-looking statements. Such forward-looking statements are based on numerous assumptions regarding the Company's present and future business strategies and the environment in which it will operate in the future.

THE INFORMATION WITH RESPECT TO ANY PROJECTIONS PRESENTED HEREIN IS BASED ON A NUMBER OF ASSUMPTIONS ABOUT FUTURE EVENTS AND IS SUBJECT TO SIGNIFICANT ECONOMIC AND COMPETITIVE UNCERTAINTY AND OTHER CONTINGENCIES, NONE OF WHICH CAN BE PREDICTED WITH ANY CERTAINTY AND SOME OF WHICH ARE BEYOND THE CONTROL OF THE COMPANY. THERE CAN BE NO ASSURANCES THAT THE PROJECTIONS WILL BE REALIZED, AND ACTUAL RESULTS MAY BE HIGHER OR LOWER THAN THOSE INDICATED. NONE OF THE COMPANY NOR ITS SHAREHOLDERS, DIRECTORS, OFFICERS, EMPLOYEES, ADVISORS OR AFFILIATES, OR ANY REPRESENTATIVES OR AFFILIATES OF THE FOREGOING, ASSUMES RESPONSIBILITY FOR THE ACCURACY OF THE PROJECTIONS PRESENTED HEREIN.



Nuclear Power Back in Focus



Nuclear is key to energy security and net-zero emissions



✓ Part of the solution to achieve carbon neutrality, with no direct carbon emissions, baseload source of energy, available 24/7



✓ Increasingly becoming a part of the national energy security strategies



✓ Stable, baseload power to underpin renewable generation



✓ Thousands of cumulative reactor years of safe power production



√ Recognized by EU, UK, CA as green



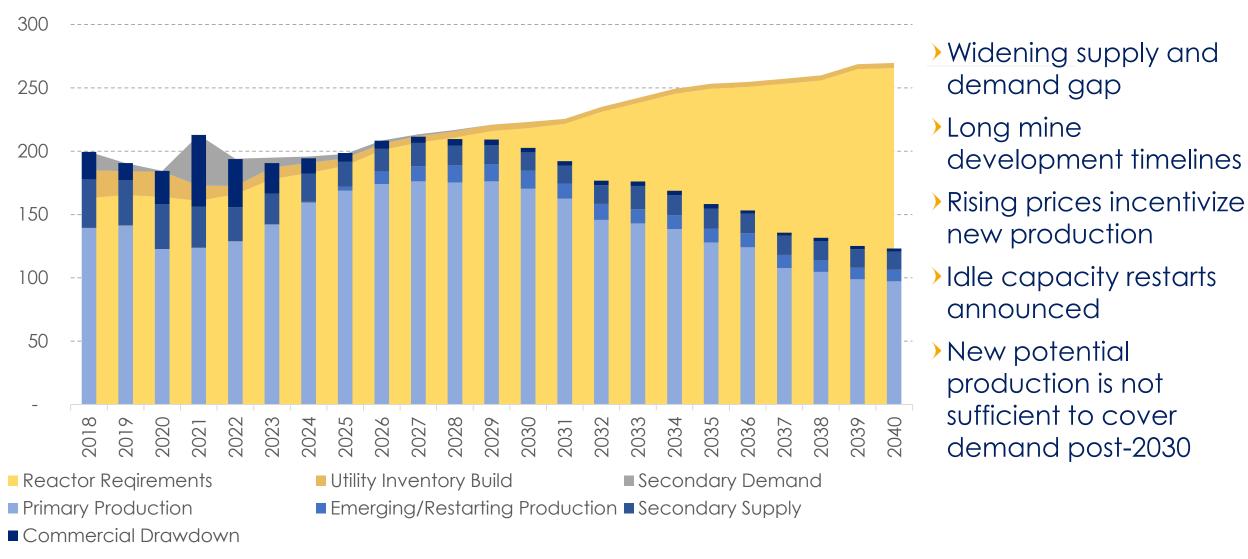
✓ Japan restarts post-Fukushima



✓ More than 20 countries pledged to triple nuclear output by 2050 at COP28

Long-term Supply/Demand Dynamics





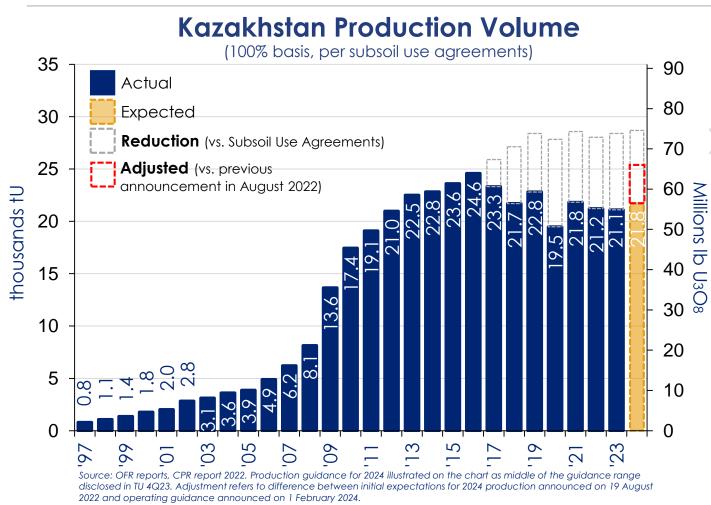


Source: UxC, Uranium Market Outlook 2023-Q3, used by KAP with permission

Committed to Market Discipline



Creating long-term value through value-over-volume strategy



Significant supply impact

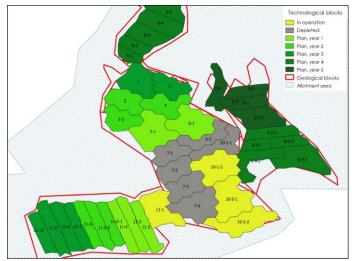
- 2017-2023 (actual): Reduced over
 42,800 tU total
- 2024 (estimate): ~7,000 tU total expected reduction vs. SSUs






ISR mining sequence at a deposit

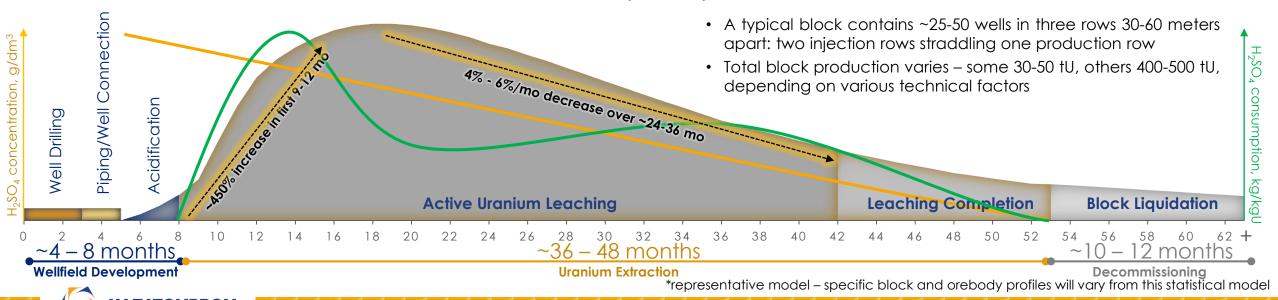




- Deposit development using the ISR method is carried out through a system of technological blocks (without disturbing the earth's surface)
- To provide a stable rate of uranium production, the ISR wellfield blocks should be placed in production in a systematic order. While some units are being leached, others are being prepared for production. When one unit is undergoing passive oxidation, another is in the terminal leach phase, while yet another one is in reclamation.







Sulphuric Acid - key ISR component



KAP's in-house production capacity:

- ~60% of the world's sulphuric acid is utilised in the production of fertilisers

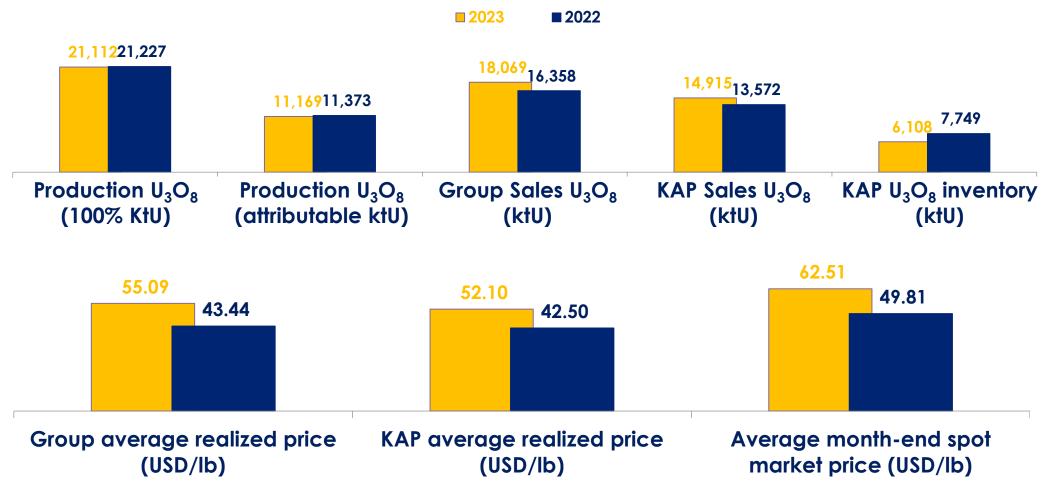




URANIUM MINES - SULPHURIC ACID PLANTS

FY2023 Operational Highlights

Key operational and sales metrics disclosed on quarterly basis





Existing and Potential Transportation Routes



Typical delivery timeframe:

Some of Kazatomprom's products are exported through the northern transport route via the port of St. Petersburg

Kazatomprom continues to monitor the growing list of sanctions on Russia and the potential impact they could have on the transportation of products through Russian territory

Currently there no restrictions or issues to use the northern transport route

China

Russia

EUROPE

14 days

45 days 14 days

France

North America

60 days

GEORGIA

#POTI

TÜRKIYE

14%

FY2021

\$8.80

FY2021

MERSIN

3%

Ů AKTAU

th BAKU

45%

FY2022

\$10.25

FY2022

3%

AZERBAIJAN

ADSAINT PETERSBURG

RUSSIA

Kazatomprom is currently ensuring that TITR has the capacity to potentially accommodate greater quantities for both

TRANS-CASPIAN INTERNATIONAL TRANSPORT

ROUTE (TITR) successfully utilised since 2018

Kazatomprom and its JV partners

ASTANA • OSKEMEN. KAZAKHSTAN DOSTYK • ALASHANKOU SHYMKENT

64%

FY2023

\$13.27

FY2023

4%

Kazatomprom constantly works on diversifying and improving its transportation capabilities

CHINA

od SHANGHAI

ESTABLISHED ROUTES ROUTES UNDER DEVELOPMENT

In addition to physical deliveries, Kazatomprom maintains inventories at western converters and has the ability to negotiate swaps with market participants to help mitigate potential risks to Kazatomprom's deliveries to its western customers

TITR deliveries to **Western customers**

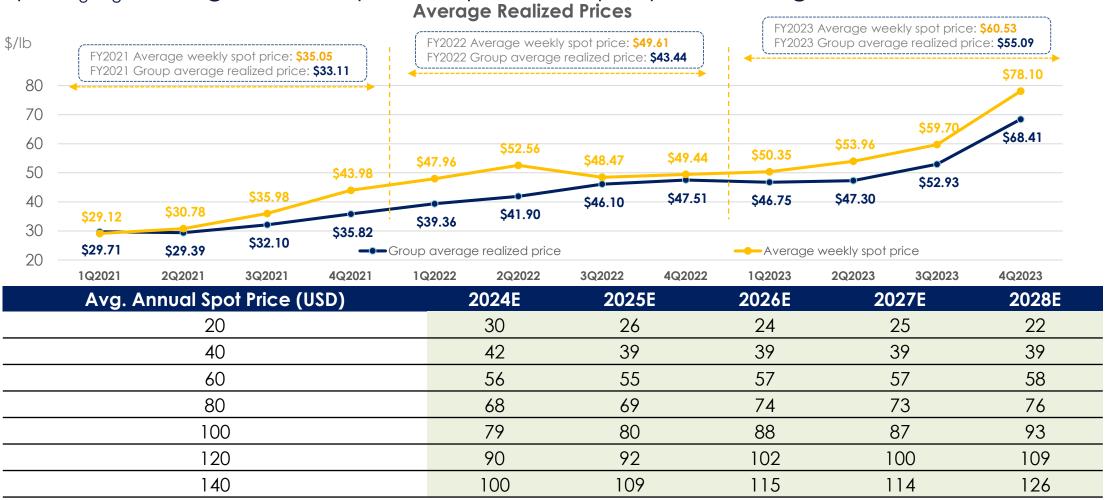
Selling expenses as % of C1



Uranium Sales Price Sensitivity



Group's U₃O₈ average realized price response to spot price change



Values are rounded to the nearest dollar. The sensitivity analysis above is based on the following key assumptions:

⁻ For the purpose of the table, uncommitted volumes of U₂O₈ are assumed to be sold under short-term contracts negotiated directly with the customers and based on spot prices.

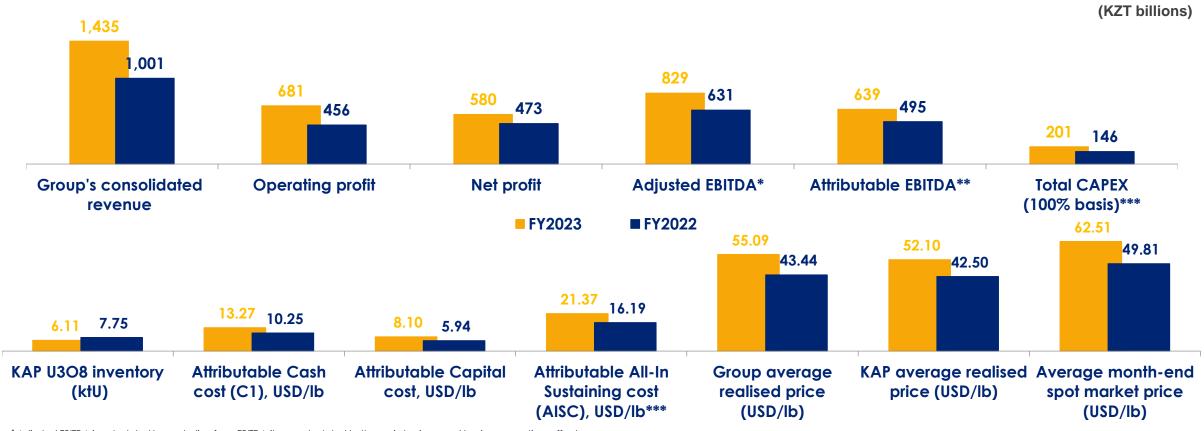


⁻ Annual inflation is assumed to be 2% in the US for the purposes of this analysis.

⁻ Analysis is as of 31 December 2023 and prepared for 2024–2028 on the basis of minimum average Group annual sales during the specified period of approximately 18 thousand tonnes of uranium in the form of U3O8, of which the volumes contracted as of 31 December 2023 will be sold per existing contract terms (i.e. contracts with hybrid pricing mechanisms with a fixed price component (calculated in accordance with an agreed price formula) and / or combination of separate spot, mid-term and long-term prices); Kazatomprom's marketing strategy does not target a specific proportion of fixed and market related contracts in its portfolio in order to remain flexible and react appropriately to market signals.

FY2023 Financial Highlights

Key financial, operational and sales metrics



^{*} Adjusted EBITDA is calculated by excluding from EBITDA items not related to the main business and having a one-time effect

^{***} Total capital expenditures (100% basis): includes only capital expenditures of the mining entities, includes significant CAPEX for investment and expansion projects. Excludes liquidation funds and closure costs.



^{**} Aftributable EBITDA (previously "Adjusted Attributable EBITDA") is calculated as Adjusted EBITDA less the share of the results in the net profit in JVs and associates, plus the share of Adjusted EBITDA of JVs and associates engaged in the uranium segment (except JV "Budenovskoye" LLP's EBITDA due to minor effect it has during each reporting period), less non-controlling share of adjusted EBITDA of "Appak" LLP, JV "Inkai" LLP, "Baiken-U" LLP, "Ortalyk" LLP and JV "Khorasan-U" LLP, less any changes in the unrealized gain in the Group

Looking Ahead



2024 guidance – consistent focus on value strategy

Key performance indicators		2024 guidance	2023 guidance	2023 actual
		USD:KZT 460	USD:KZT 460	USDKZT* 456.24
Production volume U_3O_8 (100% basis) ^{1,2}	tU	21,000 – 22,500	20,500 - 21,500	21,112
Production volume U_3O_8 (attributable basis) ³	tU	10,900 – 11,900	10,600 - 11,200	11,169
Group sales volume (consolidated)4	tU	15,500 – 16,500	18,000 - 18,500	18,069
KAP sales volume (incl. in Group) ⁵	tU	11,500 – 12,500	14,650 - 15,150	14,915
Revenue – consolidated ⁶	KZT billions	1,700 – 1,800	1,370 – 1,410	1,434
Revenue from Group U ₃ O ₈ sales	KZT billions	1,300 – 1,400	1,120 - 1,160	1,181
C1 cash cost (attributable basis)	\$US/Ib	\$16.50 - \$18.00	\$13.00 - \$14.50	13.27
All-in sustaining cash cost (attributable C1 + capital)	\$US/Ib	\$26.00 - \$27.50	\$20.50 - \$22.00	21.37
Total capital expenditures of mining entities (100% basis) 7	KZT billions	250 – 270	200 – 210	201

¹ Production volume U₃O₈ (tU) (100% basis): Amounts represent the entirety of production of an entity in which the Company has an interest; it disregards that some portion of production may be attributable to the Group's JV partners or other third-party shareholders. Precise actual production volumes remain subject to converter adjustments and adjustments for in-process material.

^{***} For some JVs, the Company has a right to purchase additional volumes beyond its attributable share if the JV partner chooses to forgo its entitled share of production (beyond the production volume attributable to Company).



² The duration and full impact including, but not limited to sanctions pressure due to the Russian-Ukrainian conflict and limited access to some key materials are not known. As a result, annual production volumes may differ from internal expectations.

³ Production volume U₃O₈ (IU) (attributable basis): Amounts represent the portion of production of an entity in which the Company has an interest, corresponding only to the size of such interest; it excludes the portion attributable to the JV partners or other third-party shareholders, except for JV "Inkai" LLP, where the annual share of production is determined as per Implementation Agreement as disclosed in IPO Prospectus. Actual drummed production volumes remain subject to converter adjustments for in-process material. For JV Budenovskoye LLP, 100% of the 2024-2026 annual production is fully committed for supplying the needs of the Russian civil nuclear energy industry, under an offtake contract at market-related terms.

⁴ Group sales volume: includes Kazatomprom's sales and those of its consolidated subsidiaries (according to the definition of the Group provided on page one of this document). Group U₃O₈ sales volumes do not include other forms of uranium products (including, but not limited to, the sales of fuel pellets).

⁵ KAP sales volume: includes only the total external sales of KAP HQ and THK. Intercompany transactions between KAP HQ and THK are not included.

⁶ Revenue expectations are based on uranium prices taken at a single point in time from third-party sources. The prices used do not reflect any internal estimate from Kazatomprom, and 2023 revenue could be materially impacted by how actual uranium prices and exchange rates vary from the third-party estimates.

⁷ Total capital expenditures (100% basis): includes only capital expenditures of the mining entities, includes significant CAPEX for investment and expansion projects. Excludes liquidation funds and closure costs. For 2024 includes development costs for mining infrastructure of JV Budenovskoye LLP, JV Katco LLP (South Tortkuduk) and MC Ortalyk LLP (Zhalpak) for a total amount of approximately KZT 85 billion.

^{*} The average exchange rate for 2023.

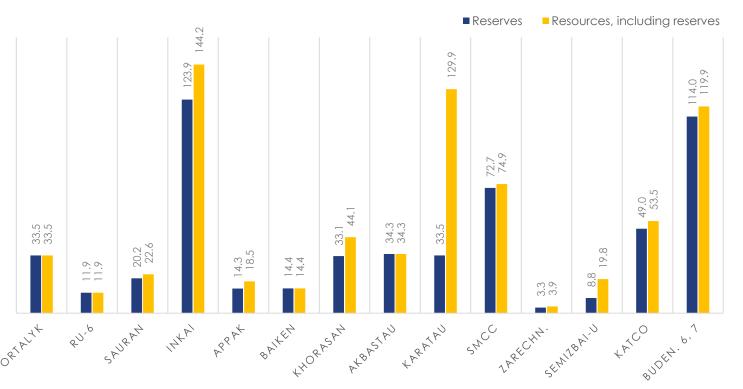
** Note that the conversion of kaU to pounds U3O8 is 2.5998.

Kazatomprom's Upside Potential



100% Mineable using in-situ recovery (ISR)

Producing assets reserves and resources (ktU)



Upcoming projects in the queue:

Inkai 3 block¹

Reserves/resources: - / 83,158 tU

Inkai 2 block

Reserves/resources: - / 42,001 tU

East-Zhalpak and East-Moinkum blocks²

• Reserves/resources: - / 35,354 tU

Large scale exploration program is expected to be launched aimed at resource replenishment and reserves increase



Kazakhstan has 12% of the world's uranium resources (2nd largest in the world)³ with 567 ktU in reserves and 850 ktU in resources, including reserves⁴

1 The Company is currently in negotiations with the Ministry of Energy with respect to obtaining SSU Agreement licence for uranium mining at Inkai 3

2 As per preliminary expectation of the Company, not accounted for in CPR

3 According to World Nuclear Association, as of June 2022

4 As of 31 December 202



FY2023 Non-Financial Highlights

Management turnover



- Remained high in 2023 at both C-Suite and Board level
- Commitment to strategy, strong results
- Value-over-volume strategy for production, market-centric approach to sales
- Extension of production cut against subsoil use agreements
 - ~42,800 tU removed from global supply to date

ESG



 Carbon Disclosure Project assessment completed, score "B"

- Dividend payment amounted to 6.3% div. yield
- Paid FY22 dividend in July 2023 which amounted to KZT 201 bln / US\$473 mln (\$1.74/GDR)

Tax code MET changes



- Tax base is now derived from the market price of U₃O₈ vs cost of production, 28% of C1 in FY23
- Effective starting 01 January, 2023





OUR STRATEGY: VALUE OVER VOLUME



- Focusing on uranium mining as our core business
- Optimise production & sales volumes based on market conditions



 Create value by enhancing marketing & sales capabilities



> Implement best-

processes

practice business

Develop a corporate culture suitable for an industry leader





15





Q&A session with Management



Dastan Kosherbayev
Chief Commercial
Officer



Meirzhan Yussupov Chief Executive Officer



Sultan Temirbayev
Chief Financial
Officer

